

Date: Sep/01/2018 Page: 1 OF 6

#### Features:

- 1. 0.25" (inch) digit height.
- 2. Excellent segment uniformity.
- 3. Sold state reliability.
- 4. Industrial standard size.
- 5. Low power consumption.
- 6. The product itself will remain within RoHS compliant Version.

#### Descriptions:

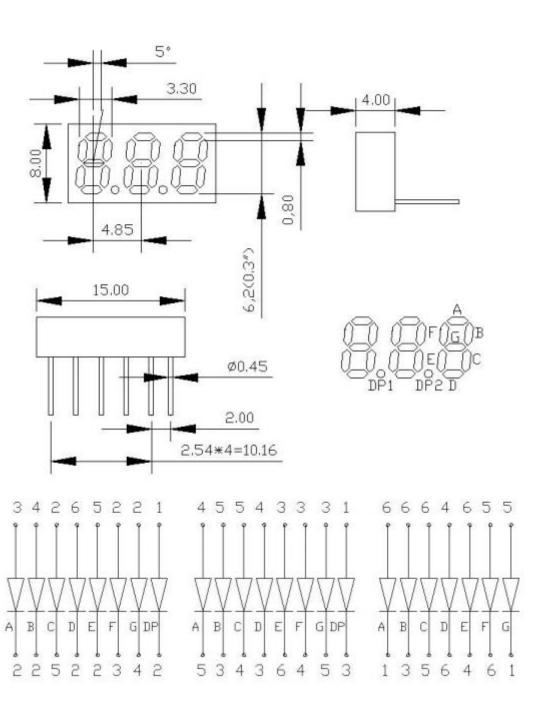
- 1. The DL3-251 series is a lager 6.2mm (0.24") high seven segments display designed for viewing distances up to 7 meters.
- 2. These displays provide excellent reliability in bright ambient light.
- 3. These devices are made with white segments and black surface.

### Applications:

- 1. Audio equipment.
- 2. Instrument panels.
- 3. Digital read out display.

Spec No.: DL3-2532RB-6 Rev No.: V.8 Date: Sep/01/2018 Page: 2 OF 6

### Package Dimension:



Model No.	Chip Material	Source Color
DL3-2532RB-6	GaAlAs	Super Bright Red

#### Notes:

- 1. All dimensions are in millimeters (inches).
- 2. Tolerance is ± 0.25 mm (.010") unless otherwise noted.
- 3. Specifications are subject to change without notice.

Spec No.: DL3-2532RB-6 Rev No.: V.8 Date: Sep/01/2018 Page: 3 OF 6

### ♦ Absolute Maximum Ratings at Ta=25°C

Parameters	Symbol	Max.	Unit
Power Dissipation Per Segment	PD	65	mW
Peak Forward Current Per Segment (1/10 Duty Cycle, 0.1ms Pulse Width)	IFP	60	mA
Forward Current Per Segment	IF	25	mA
Dating Linear From 50℃		0.4	mA/℃
Reverse Voltage	VR	5	V
Operating Temperature Range	Topr	-40°C to +80°C	
Storage Temperature Range	Tstg	-40°C to +85°C	
Soldering Temperature	Tsld	260°C for 5 Seconds	

### ♦ Electrical Optical Characteristics at Ta=25°C

Parameters	Symbol	Min.	Тур.	Max.	Unit	Test Condition	
Luminous Intensity	lv	40.0	60.0		mcd	IF=20mA (Note 1)	
Luminous Intensity Matching Ratio (Segment To Segment)	I <sub>v-m</sub>			2:1		IF=10mA	
Peak Emission Wavelength	λр		640		nm	IF=20mA	
Dominant Wavelength	λd		630		nm	IF=20mA (Note 2)	
Spectral Line Half-Width	Δλ		20		nm	IF=20mA	
Forward Voltage	VF		1.80	2.40	٧	IF=20mA	
Reverse Current	IR			50	μΑ	VR=5V	

#### Notes:

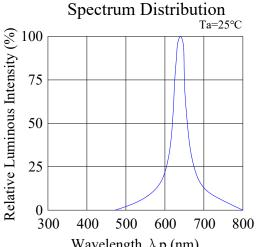
- Luminous intensity is measured with a light sensor and filter combination that approximates the CIE eye-response curve.
- The dominant wavelength (λd) is derived from the CIE chromaticity diagram and represents the single wavelength which defines the color of the device.

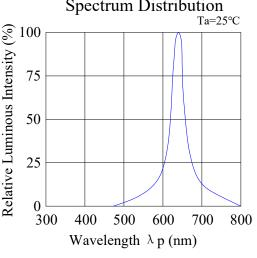
Spec No.: DL3-2532RB-6 Rev No.: V.8 Date: Sep/01/2018 Page: 4 OF 6

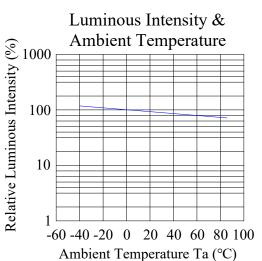
HONGKONG DOUBLE LIGHT ELECTRONICS TECHNOLOGY CO.,LIMITED

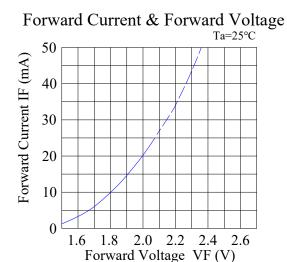
### Typical Electrical / Optical Characteristics Curves

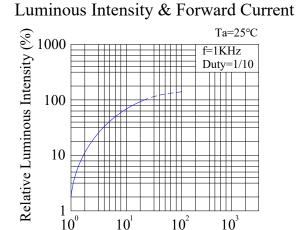
(25°C Ambient Temperature Unless Otherwise Noted)





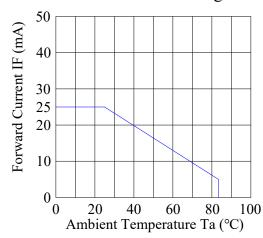






Forward Current IF (mA)

### Forward Current Derating Curve



Spec No.: DL3-2532RB-6 Rev No.: V.8 Date: Sep/01/2018 Page: 5 OF 6 HONGKONG DOUBLE LIGHT ELECTRONICS TECHNOLOGY CO., LIMITED

#### Please read the following notes before using the datasheets:

1. Over-current-proof

Customer must apply resistors for protection, otherwise slight voltage shift will cause big current change (Burn out will happen).

- Storage
  - 2.1 Do not open moisture proof bag before the products are ready to use.
  - 2.2 Before opening the package, the LEDs should be kept at 30  $^{\circ}$ C or less and 90%RH or less.
  - 2.3 The LEDs should be used within a year.
  - 2.4 After opening the package, the LEDs should be kept at  $30^{\circ}$ C or less and 70%RH or less.
- 3. Soldering Condition
  - 3.1 Pb-free solder temperature profile.
  - 3.2 Reflow soldering should not be done more than two times.
- 4. Soldering Iron

Each terminal is to go to the tip of soldering iron temperature less than  $260^{\circ}$ C for 5 seconds within once in less than the soldering iron capacity 25W. Leave two seconds and more intervals, and do soldering of each terminal. Be careful because the damage of the product is often started at the time of the hand solder.

5. Repairing

Repair should not be done after the LEDs have been soldered. When repairing is unavoidable, a double-head soldering iron should be used. It should be confirmed beforehand whether the characteristics of the LEDs will or will not be damaged by repairing.

Spec No.: DL3-2532RB-6 Rev No.: V.8 Date: Sep/01/2018 Page: 6 OF 6